

SGS-6310 series

Layer 3 Multiple Gigabit with 10G SFP+ Stackable Managed Ethernet Switch



Resilient 10Gbps and Layer 3 Routing Solution for Enterprise Networking

PLANET SGS-6310 series is a brand-new Layer 3 Stackable Managed Gigabit Switch with 10Gbps uplink capability for various kinds of network applications and flexible deployment. The **SGS-6310** series features 24 to 48 10/100/1000BASE-T RJ45 ports and 4 to 6 1G/10GBASE-X SFP+ ports with 216 Gbps switch fabric delivered in a 1U rugged case design.

The SGS-6310 series provides high-density performance, Layer 3 IPv4/IPv6 static routing, RIP and OSPF dynamic routing capability, ERPS ring, abundant L2/L4 switching engine and virtual switch stacking technology to fulfill the need of heavy transmission of all applications. It gives the enterprises, service providers and campuses flexible control over port density, uplinks and switch stack performance at an affordable price beyond value.

The hardware specifications of these models are shown below:

Models	10/100/1000T Copper	100/1000X SFP	1G/10G SFP+	PoE Ports	Power Input
SGS-6310-24T4X	24		4		AC
SGS-6310-24P4X	24		4	24	AC
SGS-6310-16S8C4XR	8 (combo)	24	4		AC + AC
SGS-6310-48T6X	48		6		AC
SGS-6310-48P6XR	48		6	48	AC + DC



Stacking Features

- Hardware Stacking
 - Virtualized multiple SGS-6310 series stacked into one logical facility
 - Connects with stack members via assigned 10G SFP+ interfaces
 - Single IP address stack management, supporting up to 8 hardware units stacked together
 - Stacking architecture supports redundant Ring mode

IP Routing Features

- IPv4 routing protocol supports RIPv1/v2 and OSPFv2
- IPv6 routing protocol supports RIPng and OSPFv3
- Routing interface provides per VLAN routing mode
- VRRPv1/v3 protocol for redundant routing deployment
- · Supports route redistribution
- · Supports hardware-based wire-speed VLAN routing

Multicast Routing Features

- Supports IPv4 IGMP v1/v2/v3, IGMP Snooping.
- Supports IGMP Fast Leave, MVR, IGMP filter
- Supports IPv6 MLD V1, MLD snooping

Layer 2 Features

- 16K MAC address table, automatic source address learning and aging
- · Supports VLAN
 - IEEE 802.1Q tag-based VLAN
 - Provider Bridging (VLAN Q-in-Q, IEEE 802.1ad) supported
 - GVRP protocol for dynamic VLAN management
 - Private VLAN Edge (PVE) supported
 - MAC-based VLAN
 - IP subnet-based VLAN
 - Voice VLAN
- Supports Link Aggregation
 - IEEE 802.3ad LACP (Link Aggregation Control Protocol)
 - Static mode and LACP mode
- Maximum 64 trunk groups, up to 8 ports per trunk group
- Supports Spanning Tree Protocol
 - STP, IEEE 802.1D (Classic Spanning Tree Protocol)
 - RSTP, IEEE 802.1w (Rapid Spanning Tree Protocol)
 - MSTP, IEEE 802.1s (Multiple Spanning Tree Protocol, spanning tree by VLAN)



SGS-6310 series



High Performance 10Gbps Ethernet Capacity

The four to six SFP+ ports built in the SGS-6310 series boast a high-performance switch architecture that is capable of providing non-blocking switch fabric and wire-speed throughput as high as up to 120Gbps, which greatly meets high bandwidth demands in the LAN. Each of the SFP+ ports supports **Dual-Speed**, **10GBASE-SR/LR** or **1000BASE-SX/LX**, meaning the administrator now can flexibly choose the suitable SFP/SFP+ transceiver according to the transmission distance or the transmission speed required to extend the network efficiently.

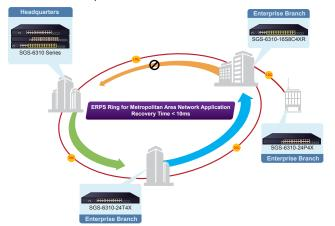
Centralized Hardware Stacking Management

Two of the 10G SFP+ ports can be configured to connect several SGS-6310 series for building a virtually logical facility. The stackable SGS-6310 series, suitable for the enterprises, service providers and telecoms, provides high port density, large uplink bandwidth and high stacking performance, thus giving great flexibility for different application requirements. The SGS-6310 series can connect as a ring for redundancy and ensures that data integrity is retained even if one switch in the stack fails. You can even hot-swap switches without disrupting the network operations.



Redundant Ring, Fast Recovery for Critical Network Applications

The SGS-6310 series supports redundant ring technology and features strong, rapid self-recovery capability to prevent interruptions and external intrusions. It incorporates advanced ITU-T **G.8032 ERPS** (Ethernet Ring Protection Switching) technology and Spanning Tree Protocol (802.1s MSTP) into customer's network to enhance system reliability and uptime in harsh environments. In a certain simple ring network, the recovery time could be less than 10ms to quickly bring the network back to normal operation.



- Supports BPDU & root guard

- Port mirroring to monitor the incoming or outgoing traffic on a particular port (one-to-one and many-to-one)
- Provides port mirror (many-to-1)
- Supports G.8032 ERPS (Ethernet Ring Protection Switching)
- Loop protection to avoid broadcast loops
- Link Layer Discovery Protocol (LLDP)
- Compatible with Cisco UDLD (uni-directional link detection) that monitors a link between two switches and blocks the ports on both ends of the link if the link fails at any point between the two devices

Quality of Service

- · 8 priority queues on all switch ports
- Support for strict priority and WRR (Weighted Round Robin)
 CoS policies
- Traffic classification
 - IEEE 802.1p CoS/ToS
 - IPv4/IPv6 DSCP
 - Port-based WRR
- · Strict priority and WRR CoS policies

Multicast

- Supports IPv4 IGMP snooping v1, v2 and v3
- Supports IPv6 MLD v1 snooping
- · Querier mode support
- Supports Multicast VLAN Register (MVR)

Security

- Authentication
 - IEEE 802.1x port-based network access authentication
 - MAC-based network access authentication
 - Built-in RADIUS client to cooperate with the RADIUS servers for IPv4 and IPv6
 - RADIUS/TACACS+ login users access authentication
- · Access Control List
 - IP-based Access Control List (ACL)
 - MAC-based Access Control List
 - Time-based ACL
- DHCP snooping to filter distrusted DHCP messages
- · IP Source Guard prevents IP spoofing attacks
- Dynamic ARP Inspection discards ARP packets with invalid MAC address to IP address binding

Management

- · IPv4 and IPv6 dual stack management
- Switch Management Interface
 - Console/Telnet Command Line Interface
 - HTTP Web switch management
 - SNMP v1 and v2c switch management
- SSHv1/v2, TLSv1.2 and SNMPv3 secure access
- SNMP Management



Layer 3 Routing Support

The SGS-6310 series enables the administrator to conveniently boost network efficiency by configuring Layer 3 static routing manually, the RIP (Routing Information Protocol) or OSPF (Open Shortest Path First) settings automatically.

- The RIP can employ the hop count as a routing metric and prevent routing loops by implementing a limit on the number of hops allowed in a path from the source to a destination.
- The OSPF is an interior dynamic routing protocol for autonomous system based on link state. The protocol creates a database for link state by exchanging link states among Layer 3 switches, and then uses the Shortest Path First algorithm to generate a route table based on that database.

Strong Multicast

The SGS-6310 series supports abundant multicast features. In Layer 2, it features IPv4 IGMPv1/v2/v3 snooping and IPv6 MLD v1 snooping. With Multicast VLAN Register (MVR), multicast receiver/sender control and illegal multicast source detect functions which make the SGS-6310 series great for any robust networking.

Full IPv6 Support

The SGS-6310-Series supports IPv4-to-IPv6 technologies including **IPv4 manual**/ **automatic tunnel**, **IPv6-to-IPv4 tunnel**, and Intra-Site Automatic Tunnel Addressing Protocol (ISATAP) tunnel. It comprehensively supports IPv6 Neighbor Discovery, DHCPv6, Path MTU Discovery, IPv6-based Telnet, SSH and ACL, meeting the need of IPv6 network device manage ment and service control.

Robust Layer 2 Features

The SGS-6310 series can be programmed for basic switch management functions such as port speed configuration, port aggregation, VLAN, Multiple Spanning Tree Protocol, bandwidth control and IGMP snooping. This switch provides 802.1Q tagged VLAN, Q-in-Q, voice VLAN and GVRP Protocol functions. By supporting port link aggregation, the SGS-6310 series allows the operation of a high-speed trunk combined with multiple ports. It enables up to 64 groups for trunking with a maximum of 8 ports for each group.



Excellent Layer 2 to Layer 4 Traffic Control

The SGS-6310 series is loaded with powerful traffic management and WRR features to enhance services offered by enterprises. The WRR functionalities include wire-speed Layer 4 traffic classifiers and bandwidth limitation which are particularly useful for multi-tenant unit, multi-business unit, Telco, or network service applications. It also empowers the enterprises to take full advantage of the limited network resources and guarantees the best in VoIP and video conferencing transmission.

Powerful Network Security

The SGS-6310 series offers comprehensive Layer 2 to Layer 4 Access Control List (ACL) for enforcing security to the edge. It can be used to restrict network access by denying packets based on source and destination IP address, TCP/UDP

- Four RMON groups 1, 2, 3, 9 (history, statistics, alarms and events)
- SNMP trap for interface Link Up and Link Down notification
- BOOTP and DHCP for IP address assignment
- System Maintenance
- Firmware upload/download via TFTP or HTTP Protocol for IPv4 and IPv6
- SNTP (Simple Network Time Protocol) for IPv4 and IPv6
- User privilege levels control
- Syslog server for IPv4 and IPv6
- · Supports sFlow
- DHCP Functions
 - DHCP Option82
 - DHCP server/relay/client
- Network Diagnostic
 - Supports ping, traceroute function for IPv4 and IPv6
 - Supports DDM (Digital Diagnostic Monitor)
- Supports ISSU (In-service Software Upgrade) to guaranteeing non-stop user data transmission when the system is upgraded.

Power over Ethernet (SGS-6310-24P4X / SGS-6310-48P6XR)

- Complies with IEEE 802.3af/at Power over Ethernet Plus, endspan PSE
- Up to 24 ports of IEEE 802.3af/at devices powered (SGS-6310-24P4X)
- Up to 48 ports of IEEE 802.3af/at devices powered (SGS-6310-48P6XR)
- Support up to 6KV thunder-proof of the PoE port and power supply
- · Supports PoE power up to 30 watts for each PoE port
- Auto detects powered device (PD)
- · Circuit protection prevents power interference between ports
- Remote power feeding up to 100 meters
- · PoE management
 - Total PoE power budget control
 - Per port PoE function enable/disable
 - PoE port power feeding priority
 - Per PoE port power limitation
 - PD classification detection
 - PoE schedule

Redundant Power System (SGS-6310-16S8C4XR / SGS-6310-48P6XR)

- 100~240V AC Dual power redundant (SGS-6310-16S8C4XR)
- 100~240V AC and 55V DC Dual power redundant (SGS-6310-48P6XR)
- Active-active redundant power failure protection
- · Backup of catastrophic power failure on one supply



ports or defined typical network applications. Its protection mechanism also comprises 802.1x Port-based and MAC-based user and device authentications, which can be deployed with RADIUS, to ensure the port level security and block illegal users.

Advanced IP Network Protection

The SGS-6310 series also provides **DHCP Snooping**, **IP Source Guard** and **Dynamic ARP Inspection** functions to prevent IP snooping from attack and discard ARP packets with invalid MAC address. The network administrators can now construct highly-secure corporate networks with considerably less time and effort than before.

Efficient and Secure Management

For efficient management, the SGS-6310 series is equipped with console, Web and SNMP management interfaces.

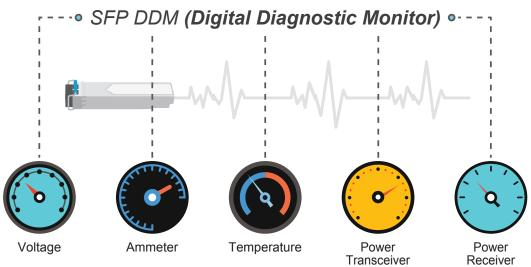
- With the built-in Web-based management interface, the SGS-6310 series offers an easy-to-use, platform-independent management and configuration facility.
- For text-based management, it can be accessed via Telnet and the console port. For reducing product learning time, the SGS-6310 series offers Ciscolike command and customer doesn't need to learn new command from these switches.
- For standard-based monitor and management software, it offers SNMPv3 connection which encrypts the packet content at each session for secure remote management.

Moreover, the SGS-6310 series offers secure remote management by supporting SSHv1/v2 and TLSv1.2 connection which encrypts the packet content at each session.



Intelligent SFP Diagnosis Mechanism

The SGS-6310 series supports **SFP-DDM** (**Digital Diagnostic Monitor**) function that greatly helps network administrator to easily monitor real-time parameters of the SFP and SFP+ transceivers, such as optical output power, optical input power, temperature, laser bias current, and transceiver supply voltage.



Centralized Power Management for Gigabit Ethernet PoE Networking

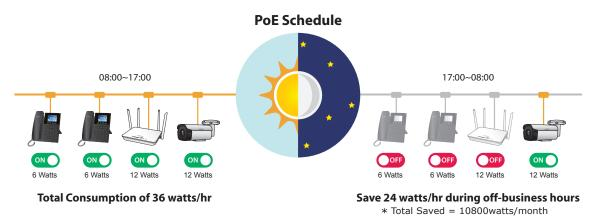
To fulfill the needs of higher power required PoE network applications with Gigabit speed transmission, the SGS-6310-24P4X and SGS-6310-48P6XR feature high-performance Gigabit IEEE 802.3at PoE+ (up to 30 watts) on all ports. It perfectly meets the power requirements of PoE VoIP phone and all kinds of PoE IP cameras such as IR, PTZ, speed dome cameras or even box t ype IP cameras with built-in fan and heater.

The SGS-6310-24P4X's and SGS-6310-48P6XR's PoE capabilities also help to reduce deployment costs for network devices as a result of freeing from the restrictions of power outlet locations. Power and data switching are integrated into one unit, delivered over a single cable and managed centrally. It thus eliminates the cost for additional AC wiring and reduces installation time.



PoE Schedule for Energy Savings

Besides being used for IP surveillance, the SGS-6310-24P4X and SGS-6310-48P6XR are certainly applicable to build any PoE network including VoIP and wireless LAN. Under the trend of energy savings worldwide and contributing to the environmental protection on the Earth, it can effectively control the power supply besides its capability of giving high watts power. The "PoE schedule" function helps you to enable or disable PoE power feeding for each PoE port during specified time intervals and it is a powerful function to help SMBs or enterprises save energy and budget.



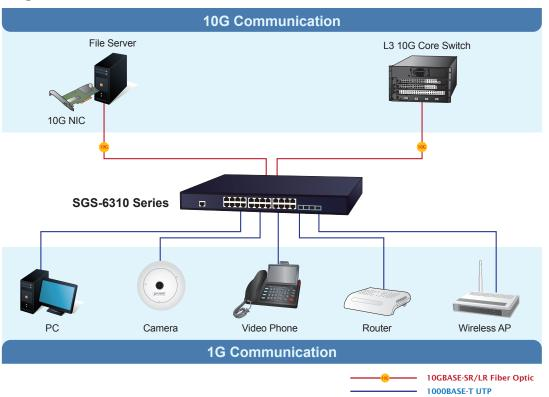
Redundant Power to Ensure Continuous Operation

The SGS-6310-16S8C4XR and SGS-6310-48P6XR are equipped with 100~240V AC and 55V DC power supply unit for redundant power supply. A redundant power system is also provided to enhance the reliability with power supply unit. The redundant power system is specifically designed to handle the demands of high-tech facilities requiring the highest power integrity.

Applications

Excellent Solution to Enterprise Security and QoS Switch

The SGS-6310 series performs 128 Gigabits per second non-blocking switch fabric, so it can easily provide a local 10Gbps high bandwidth Ethernet network for the backbone of your department. With the four built-in SFP+ ports, the SGS-6310 series provides the uplink to the backbone network through the 10G Ethernet LR/SR SFP+ modules. It further improves the network efficiency and protects the network clients by offering the security and QoS features.

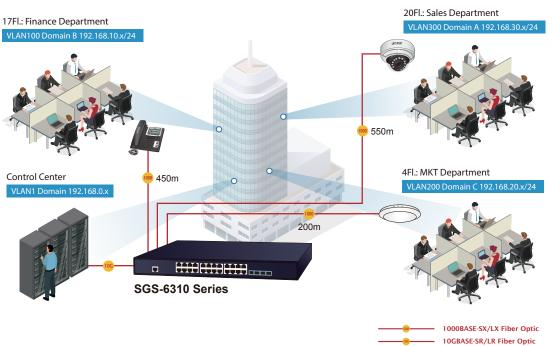


High Performance Server Service



Layer 3 VLAN Routing

With the built-in robust Layer 3 traffic routing protocols, the SGS-6310 series ensures reliable routing between VLANs and network segments. The routing protocols can be applied via VLAN interface. The SGS-6310 series is certainly a cost-effective and ideal solution for enterprises.



VLAN Routing + 10G Uplink Applications

High Availability Mesh Networking Solution for Big Data System

With highly-flexible, highly-extendable and easy-to-install features, the SGS-6310 series offers up to 128Gbps data exchange speed via optical fiber interface and the transmission distance can be extended to 120km. The SGS-6310 series features strong, rapid, self-recovery capability to prevent interruptions and external intrusions. It incorporates **IEEE 802.1s MSTP (Multiple Spanning Tree Protocol, spanning tree by VLAN)** into customer's automation network to enhance system reliability and uptime. The SGS-6310 series is the ideal solution for data centers, service providers and telecoms to build redundant connection and establish high bandwidth for **Big Data** server farm.





Specifications

Product	SGS-6310-24T4X	SGS-6310-24P4X	SGS-6310-16S8C4XR	SGS-6310-48T6X	SGS-6310-48P6XR			
Hardware Specifications								
10/100/1000 RJ45 Ports	24	24 24		48	48			
100/1000BASE-X SFP Ports			24					
10G SFP+ Ports		10GBASE-SR/LR SFP+ intompatible with 1000BASE->		6 10GBASE-SR/LR SFP+ interface Backward compatible with 1000BASE-X SFP transceiver				
Console Port	1 x RJ45-to-RS232 se	rial port (9600, 8, N, 1)						
DRAM	256Mbytes			512Mbytes				
Flash Memory	16Mbytes 16Mbytes							
Dimensions (W x D x H)	440 x 180 x 44 mm	440 x 210 x 44mm	440 x 280 x 44 mm	440 x 280 x 44 mm	440 x 300 x 44mm			
Weight	2600g	3000g	4000g	4300g	5200g			
Power Consumption	35 watts/	25 watts/ 85.25BTU (System) 408 watts/	38 watts/129.58BTU	48 watts/	48 watts/ 163.68 BTU (System) 830 watts/			
	153.58 BTU	1392.49 BTU (System + PoE)		163.68 BTU	2830.3 BTU (System+PoE)			
Power Requirements- AC	AC 100~240V, 50/60Hz	AC 100~240V, 50/60Hz	Dual AC: 100~240V, 50/60Hz	AC: 100~240V, 50/60Hz	AC: 100~240V, 50/60Hz			
Power Requirements- DC					DC 55V			
Fan		2	2	2	2			
	SYS, PWR (Green)	SYS, PWR, PoE (Green)	SYS, PWR (Green)	SYS, PWR (Green)	SYS, PWR, PoE (Green)			
LED	10/100/1000T RJ45 Port: LNK/ ACT(Green)	10/100/1000T RJ45 Port: LNK/ACT and PoE-in-Use (Green)	10/100/1000T RJ45 Port: LNK/ACT (Green)	10/100/1000T RJ45 Port: LNK/ACT (Green)	10/100/1000T RJ45 Port: LNK/ACT and PoE- in-Use (Green)			
	1/10G SFP+ Port: LNK/ACT (Green)	1/10G SFP+ Port: LNK/ ACT (Green)	1/10G SFP+ Port: LNK/ ACT (Green)	1/10G SFP+ Port: LNK/ACT (Green)	1/10G SFP+ Port: LNK/ ACT (Green)			
Switching Specifications								
Switch Architecture	Store-and-forward							
Switch Fabric	128Gbps/non-blocking			216Gbps/non-blocking				
Switch Throughput	95.23Mpps			160.7Mpps				
Address Table	16K MAC address tabl	e with auto learning functio	n	16K MAC address table	with auto learning function			
ARP Table	2К			2K				
Routing Table	2040			2040				
VLAN Interface	64			64				
IP Interface	64			64				
ACL Table	1024			1024				
Shared Data Buffer	1.5MB			1.5MB				
Jumbo Frame	9KBytes			9KBytes				
Flow Control	Back pressure for half IEEE 802.3x pause fra	•						
Power over Ethernet Specification	ons							
PoE Standard	-	IEEE 802.3af/at PoE+ PSE			IEEE 802.3af/at PoE+ PSE			
PoE Power Supply Type		End-span			End-span			
PoE Power Output		Per port 54V DC, 30 watts (max.)			Per port 54V DC, 30 watts (max.)			
Power Pin Assignment		1/2(+), 3/6(-)			1/2(+), 3/6(-)			
PoE Power Budget		370 watts (max.)			370 watts (max.) AC 740 watts (max.) DC			
IPv4 Layer 3 Functions								
IP Routing Protocol	Static route RIPv1/v2 OSPFv2 Hardware-based Layer	r 3 routing						



	VRRP v1/v3
Routing Features	ARP
	ARP Proxy
	IGMP Proxy
IPv6 Layer 3 Functions	
	RIPng
	OSPFv3
	IPv6 LPM Routing
IP Routing Protocol	IPv6 Policy-based Routing (PBR)
	IPv6 VRRPv3
	IPv6 RA (Router Advertisement)
	Hardware-based Layer 3 routing
	Configured Tunnels
Routing Features	
	ISATAP Tunnel,6 to 4 tunnel Manual tunnel
Other	
Other	ICMPv6, IPv6 ND
Layer 2 Functions	Dert disable (anchie
	Port disable/enable Auto-negotiation 10/100/1000Mbps full and half duplex mode selection
Port Configuration	Flow control disable/enable
1 of Configuration	Bandwidth control on each port
	Port loopback detect
Port Status	Display each port's speed duplex mode, link status, flow control status and auto negotiation status
T OIT OIGIGS	802.1Q tagged VLAN, up to 4K VLAN groups
	802.1ad Q-in-Q (VLAN stacking)
	GVRP for VLAN management
VLAN	Private VLAN Edge (PVE) supported
	Protocol-based VLAN
	MAC-based VLAN
	STP, IEEE 802.1D (Classic Spanning Tree Protocol)
	RSTP, IEEE 802.1w (Rapid Spanning Tree Protocol)
Spanning Tree Protocol	MSTP, IEEE 802.1s (Multiple Spanning Tree Protocol, spanning tree by VLAN)
	Supports BPDU and root guard
	IPv4 IGMP v1/v2/v3 snooping
	Querier mode support
Multicast	IPv6 MLD v1 snooping
	Multicast VLAN Register (MVR)
	Up to 1024 multicast groups (IPv4 + IPv6)
Link Aggregation	IEEE 802.3ad LACP/static trunk
Link Aggregation	Supports 64 groups with 8 ports per trunk group
Bandwidth Control	TX/RX/Both
	At least 64Kbps step
	8 priority queues on all switch ports
	Supports strict priority and Weighted Round Robin (WRR) CoS policies
	Traffic classification:
QoS	- CAR, HQoS, MAC/IP/TCP/UDP
	- IPv4/IPv6 DSCP
	- Port-based WRR
	- Tail-Drop, WRED, flow monitoring and traffic shaping
Ding	Supports ITU-G G.8032 ERPS
Ring	Recovery time < 10ms @ 3units
Security Eurotions	Recovery time < 50ms @ 16units
Security Functions	Supports Standard and Expanded ACI
	Supports Standard and Expanded ACL IP-based ACL/MAC-based ACL
Access Control List	Time-based ACL
	Up to 1024 entries



	Port isolation, Port security,
	"IP+ MAC+ port" binding
	MAC sticky DAI & IP source guard, PPPoE+
Security	L2/L3/L4 ACL flow identification
	Filtration Anti-attack from DDo S, TCP's SYN Flood, UDP Flood
	Broadcast / multicast / unknown unicast storm-control
	Supports MD5, SHA-256, RSA-1024, AES256
AAA Authentication	TACACS+ and IPv4/IPv6 over RADIUS
	IEEE 802.1x port-based network access control
Network Access Control	MAC-based authentication
	RADIUS/TACACS authentication
Switch Management Functions	
	Console and Telnet
System Configuration	Web browser
eyetem eemigaration	SNMP v1, v2c
Secure Management Interfaces	SSHv1/v2, TLSv1.2 and SNMPv3
Secure management interfaces	
	Supports both IPv4 and Ipv6 addressing
	Supports the user IP security inspection for Ipv4/Ipv6 SNMP
	Supports MIB and TRAP
	Supports RMON 1, 2, 3, 9 four groups
System Management	Supports IPv4/IPv6 FTP/TFTP
	Supports IPv4/IPv6 NTP
	Supports the RADIUS authentication for IPv4/IPv6 Telnet user name and password
	The right configuration for users to adopt RADIUS server's shell management
	Supports Security IP safety net management function: avoid unlawful landing at nonrestrictive area
	Supports IPv4 and IPv6 DHCP server
Event Management	Supports Syslog server for IPv4 and IPv6
Hardware Stacking	8 members max.
	2 10G SFP+ slots are functioned as Stacking Up and Down interfaces
	SGS-6310-24T4X
Hardware Stacking	SGS-6310-24P4X
Compatibility List	SGS-6310-16S8C4XR
	SGS-6310-48T6X
	SGS-6310-48P6XR
	RFC 1213 MIB-II
	RFC 1215 Internet Engineering Task Force
	RFC 1271 RMON
	RFC 1354 IP-Forwarding MIB
	RFC 1493 Bridge MIB
	RFC 1643 Ether-like MIB
	RFC 1907 SNMP v2
	RFC 2011 IP/ICMP MIB
	RFC 2012 TCP MIB
SNMP MIBs	RFC 2013 UDP MIB
ONIVIE WIDS	RFC 2096 IP forward MIB
	RFC 2233 if MIB
	RFC 2452 TCP6 MIB
	RFC 2454 UDP6 MIB
	RFC 2465 IPv6 MIB
	RFC 2466 ICMP6 MIB
	RFC 2573 SNMP v3 notify
	RFC 2574 SNMP v3 vacm
	RFC 2674 Bridge MIB Extensions (IEEE 802.1Q MIB)
	RFC 2674 Bridge MIB Extensions (IEEE 802.1P MIB)
Standard Conformance	
Regulatory Compliance	FCC Part 15 Class A, CE
5	



	IEEE 802.3 10BASE-T
	IEEE 802.3u 100BASE-TX
	IEEE 802.3z Gigabit 1000BASE-SX/LX
	IEEE 802.3ab Gigabit 1000BASE-T
	IEEE 802.3ae 10Gb/s Ethernet
	IEEE 802.3x flow control and back pressure
	IEEE 802.3ad port trunk with LACP
	IEEE 802.1D Spanning Tree Protocol
	IEEE 802.1w Rapid Spanning Tree Protocol
	IEEE 802.1s Multiple Spanning Tree Protocol
	IEEE 802.1p Class of Service
	IEEE 802.1Q VLAN tagging
	IEEE 802.1X port authentication network control
	IEEE 802.1ab LLDP
Standard Compliance	IEEE 802.3af Power over Ethernet
	IEEE 802.3at Power over Ethernet PLUS
	RFC 768 UDP
	RFC 783 TFTP
	RFC 791 IP
	RFC 792 ICMP
	RFC 2068 HTTP
	RFC 1112 IGMP v1
	RFC 2236 IGMP v2
	RFC 3376 IGMP v3
	RFC 2710 MLD v1
	RFC 2328 OSPF v2
	RFC 1058 RIP v1
	RFC 2453 RIP v2
	ITU-T G.8032 ERPS Ring
Environment	
Operating	Temperature: 0 ~ 50 degrees C
oporading	Relative Humidity: 10 ~ 90% (non-condensing)
Storage	Temperature: -20 ~ 70 degrees C
Olorage	Relative Humidity: 5 ~ 95% (non-condensing)

Ordering Information

SGS-6310-24T4X	L3 24-Port 10/100/1000T + 4-Port 10G SFP+ Stackable Managed Switch
SGS-6310-24P4X	L3 24-Port 10/100/1000T 802.3at PoE + 4-Port 10G SFP+ Stackable Managed Switch
SGS-6310-16S8C4XR	L3 16-Port 100/1000X SFP + 8-Port Gigabit TP/SFP + 4-Port 10G SFP+ Stackable Managed Switch (Dual 100~240V AC)
SGS-6310-48T6X	L3 48-Port 10/100/1000T + 6-Port 10G SFP+ Stackable Managed Switch
SGS-6310-48P6XR	L3 48-Port 10/100/1000T 802.3at PoE + 6-Port 10G SFP+ Stackable Managed Switch with 55V DC Redundant Power

Related Products

SGS-6341-24T4X	Layer 3 24-Port 10/100/1000T + 4-Port 10G SFP+ Stackable Managed Switch
SGS-6341-24P4X	Layer 3 24-Port 10/100/1000T 802.3at PoE + 4-Port 10G SFP+ Stackable Managed Switch (370W)
SGS-6341-48T4X	Layer 3 48-Port 10/100/1000T + 4-Port 10G SFP+ Stackable Managed Switch
XGS3-24242	Layer 3 24-Port 100/1000X SFP with 16-Port shared TP + 4-Port 10G SFP+ Stackable Managed Switch

Available Modules for SGS-6310 series

10G SFP+ Directly-attached Copper Cable Products:

Model Name	Description				
CB-DASFP-0.5M	10G SFP+ Directly-attached Copper Cable (0.5M in length)				
CB-DASFP-2M	10G SFP+ Directly-attached Copper Cable (2M in length)				



10Gigabit Ethernet Transceiver (10GBASE-X SFP+)

Model	Speed (Mbps)	Connector Interface	Fiber Mode	Distance	Wavelength (nm)	Operating Temp.
MTB-RJ	10G	Copper		30m		0 ~ 70 degrees C
MTB-SR	10G	LC	Multi Mode	300m	850nm	0 ~ 60 degrees C
MTB-LR	10G	LC	Single Mode	10km	1310nm	0 ~ 60 degrees C

10Gbps SFP+ (10GBASE-BX, Single Fiber Bi-directional SFP)

Model	Speed (Mbps)	Connector Interface	Fiber Mode	Distance	Wavelength (TX)	Wavelength (RX)	Operating Temp.
MTB-LA20	10G	WDM(LC)	Single Mode	20km	1270nm	1330nm	0 ~ 60 degrees C
MTB-LB20	10G	WDM(LC)	Single Mode	20km	1330nm	1270nm	0 ~ 60 degrees C
MTB-LA40	10G	WDM(LC)	Single Mode	40km	1270nm	1330nm	0 ~ 60 degrees C
MTB-LB40	10G	WDM(LC)	Single Mode	40km	1330nm	1270nm	0 ~ 60 degrees C
MTB-LA60	10G	WDM(LC)	Single Mode	60km	1270nm	1330nm	0 ~ 60 degrees C
MTB-LB60	10G	WDM(LC)	Single Mode	60km	1330nm	1270nm	0 ~ 60 degrees C

Gigabit Ethernet Transceiver (1000BASE-X SFP)

Model	Speed (Mbps)	Connector Interface	Fiber Mode	Distance	Wavelength (nm)	Operating Temp.
MGB-GT	1000	Copper		100m		0 ~ 60 degrees C
MGB-SX	1000	LC	Multi Mode	550m	850nm	0 ~ 60 degrees C
MGB-SX2	1000	LC	Multi Mode	2km	1310nm	0 ~ 60 degrees C
MGB-LX	1000	LC	Single Mode	20km	1310nm	0 ~ 60 degrees C
MGB-L40	1000	LC	Single Mode	40km	1310nm	0 ~ 60 degrees C
MGB-L80	1000	LC	Single Mode	80km	1550nm	0 ~ 60 degrees C
MGB-L120	1000	LC	Single Mode	120km	1550nm	0 ~ 60 degrees C

Gigabit Ethernet Transceiver (1000BASE-BX, Single Fiber Bi-directional SFP)

Model	Speed (Mbps)	Connector Interface	Fiber Mode	Distance	Wavelength (TX)	Wavelength (RX)	Operating Temp.					
MGB-LA10	1000	WDM(LC)	Single Mode	10km	1310nm	1550nm	0 ~ 60 degrees C					
MGB-LB10	1000	VVDIVI(LC)	1550nm	1550nm	1310nm	0 ° 00 degrees C						
MGB-LA20	1000		Cingle Mede	Single Mode 20km	1310nm	1550nm						
MGB-LB20	1000	WDM(LC)	Single Mode		1550nm	1310nm	0 ~ 60 degrees C					
MGB-LA40	1000		Cingle Mede	101.00	1310nm	1550nm						
MGB-LB40	1000 WDM(LC)	VVDIVI(LC)	VVDIVI(LC)	VVDIVI(LC)	VVDIVI(LC)	VVDIVI(LC)	WDM(LC)	Single Mode	40km	1550nm	1310nm	0 ~ 60 degrees C
MGB-LA60	1000		M(LC) Single Mede 60km	1310nm	1550nm							
MGB-LB60	1000	WDM(LC)	Single Mode	60km	1550nm	1310nm	0 ~ 60 degrees C					

PLANET Technology Corporation

 11F., No.96, Minquan Rd., Xindian Dist., New Taipei City 231,

 Taiwan (R.O.C.)

 Tel: 886-2-2219-9518

 Fax: 886-2-2219-9528

 Email: sales@planet.com.tw

 www.planet.com.tw



PLANET reserves the right to change specifications without prior notice. All brand names and trademarks are property of their respective owners. Copyright © 2022 PLANET Technology Corp. All rights reserved.